Admission Guide

Japanese Language and Culture Course Second Semester, 2019



ノースアジア大学

1. The mission of JLCC

JLCC (Japanese Language and Culture Course) provides Japanese language education for those preparing to enter North Asia University. The JLCC course also teaches basic knowledge about Japanese society.

2. Features

- (1) JLCC provides a variety of Japanese language and cultural programs depending on the student's language proficiency.
- (2) For those who complete the JLCC course and decide to enter North Asia University, the entrance registration fee (200,000 yen) as well as half of each year's (for four years) tuition cost (318,000 yen) will be waived.

3. Application Schedule

	Enroll- ment Number	Period of Application	Date of Selection	Announcement Date and Method	Procedure of Entry	Beginning of School
Second Semester	30 Students	4/1/19 (Mon.) ~ 5/31/19(Fri.) Effective before deadline date	6/7/19 (Fri.) Selection by documents	6/21/19 (Fri.) Announced via mail	Within 3 weeks after receiving copy of residence certificate	9/24/19 (Tue.)

4. Period of study: 1 year

The Period of study is one year. The school year begins on <u>April 1st</u> and ends <u>March 31th</u> of the next year. Second semester begins on <u>October 1st</u> and ends <u>September 30th</u> of the next year. Under some circumstances the period of study may be extended for up to one more year.

5. Qualifications for Application

Applicants must meet the following conditions:

- (1) Nationality must be non-Japanese.
- (2) Must be older than 18 years of age.
- (3) Must have completed 12 years of formal school education outside of Japan, or have received the equivalent of such as approved by the Ministry of Education, Culture, Sports, Science and Technology of Japan.
- (4) Must obtain or have a "College student visa," "Family stay visa," "Permanent visa," or "Resident visa" as defined by the "IMMIGRATION CONTROL AND REFUGEE RECOGNITION ACT"
- (5) <u>Must have obtained level 3 or higher on the JLPT (Japanese Language Proficiency)</u> test or level E or higher on the J-TEST or more than these one of 415 point on the JPT (Japanese Proficiency Test) test.

[Related Information]

- 1) Those who are currently registered at other colleges are not eligible.
- 2) Upon passing, North Asia University will apply for a residence certificate for the applicant, but applicant must apply for the Student Visa by him/herself.

6. Application Forms

Please fill out the following forms. No application forms will be accepted after the deadline. Incomplete forms will not be accepted.

1) For applicant

- (1) Application forms (Forms 1-1,1-2) ⇒must be written by applicant
- (2) Personal reasons for application (free format) ⇒must be written by applicant
- (3) Copy of graduation certificate from last school or legal statement certifying pending graduation
- (4) Transcript of grades from last school
- (5) Items form for applying for a residence certificate (Form 2)
- (6) Certificate of Health (Form 3)
- (7) A copy of applicant's passport if available (the page showing applicant's face) or a copy of the application for the certificate of alien resident registration.
- (8) Face picture (5 copies)
 - (Height 4 cm × width 3 cm, taken within 3 months, front view)
- (9) A copy of the identity card issued by the government if you are from Korea or China
- (10) A copy of Japanese language test certificate

2) For financial guarantor

- (11) Financial Surety (Form 4) and Financial Statement
 - ①Financial Statement issued by a bank or public office, which confirms the existence of funds necessary for entrance, tuition, other fees and living expenses.
 - ②A valid statement of guarantor's annual income
 - ③A current occupation certificate or a legal permit of his/ her business

 - (5) If guarantor does not have a passport, a copy of his/her residence certificate or identification card is required.
 - ⑥If guarantor currently lives in Japan as a resident alien, exhibit a copy of residence certificate.

3) For reference

- (12) Certificate of Reference (Form 5)
 - ①A copy of residence certificate of reference
 - ②Reference's current occupation certificate

[Related Information]

- 1) All documents must be written in Japanese or English.
- All names in documents must be the same as those found in Passport.
- 3) Documents once received will not be returned for any reason.
- 4) Examination of application will be based on information in documents received.
- 5) We will contact applicant if other documents are requested by the Japanese Immigration Office.
- 6) Please retain copies of all documents in the event there are further questions from North Asia University.

7. Selection method

Document screening through evaluation of documents after we confirmed a payment of examination fee

* If an interview is required, we will contact you.

8 . Examination fee: 20,000 yen

Please transfer the examination fee during the application period besides preparing all the application forms. Please refer to the receiving account on the page 4.

* Examination fee once received will not be returned for any reason.

9 . Result Announcement

Results will be sent via mail to applicant. No correspondence by telephone will be allowed.

10 . Enrollment Procedure

After receiving the copy of the residence certificate, the enrollment procedure must take place within 3 weeks. The enrollment procedure is completed after payment of all tuition and admission fees.

11 . Tuition and Admission Fee Summary

Items	Tuition Fees	Annual Fee (yen)	
Romo	Entrance	100,000	
	Tuition	430,000	
Ryugakusei Bekka (JLCC)	Facility Charges	50,000	
(JLCC)	Health Insurance	20,000	
	Other Expenses	30,000	
	Total	630,000	

(1) All service charges will be paid by the applicant.

(2) The payer's name must be that of the applicant.

Payment within Japan

[Receiving Account]

Bank Akita Bank Head Office

Account Number Normal 354164

Payee Gakkouhoujin North Asia Daigaku

Rijityou Koizumi Ken

Telephone 018-836-1306

□ **Payment from overseas** (Payment must be in Yen; send via cable transfer)

[Receiving Account]

Code Name AKITJPJT

Bank Name Akita Bank Head Office

Account Number 354164

Payee Gakkouhoujin North Asia Daigaku

Rijityou Koizumi Ken

Address Akita City

Simokitade Sakura Aza Mamorisawa 46-1

Telephone 81-18-836-1306

11. Method to query application form

(1) Visiting

Contact Ryugakusei Bekka (JLCC) in the International Center at NAU.

(2) Mail

Write in red on envelope \(\text{query application form} \) and send to the following address:

[Where to send]

Contact Ryugakusei Bekka (JLCC)

International Center, North Asia University

Address 46-1, Aza Mamorisawa,

Sakura, Simokitade, Akita City, Japan

〒010-8515

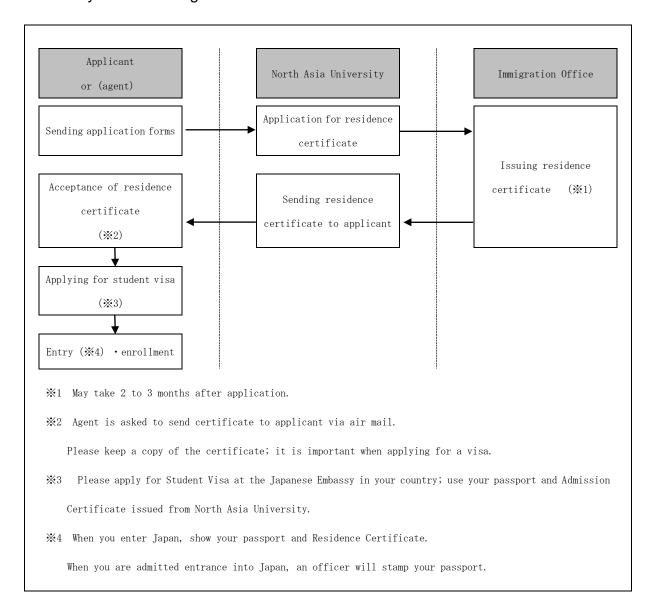
Telephone: 81-18-836-1981 Fax: 81-18-836-2485

Office hours are from 8 : 30~17 : 10 Monday through Friday

(not open on Saturday, Sunday or national holiday)

Procedure to apply for a residence certificate to enter Japan >

To enter Japan, foreign students must get a <u>residence certificate and a student's visa</u>. North Asia University can apply to get a residence certificate as an agent; please notify us if you are interested. You can apply for a student's visa at the Japanese Embassy in your country. <u>If you have stayed in Japan without having a college student visa</u>, please visit a conveniently located immigration office.




JLCC Annual Event







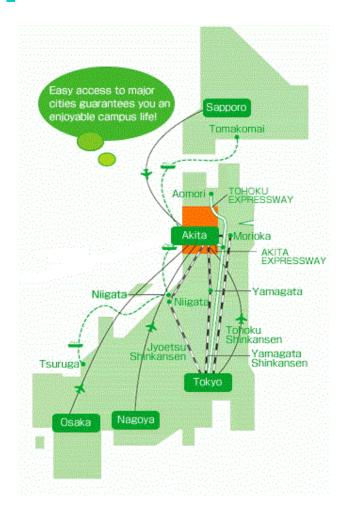






Access Map

Access to Akita from Major Cities



by TRAIN

It is an approximately 4 hour ride to JR Akita Station from Tokyo and 2 hours and 10 minutes from Sendai, using Akita Shinkansen Super Express "Komachi."

by EXPRESSWAY

Expressway Bus Service

From Tokyo: 9 hours and 20 minutes (Shinjuku West Exit "Odakyu HALC Bus Stop" - JR Akita Station)

From Sendai: 3 hours and 40 minutes (Miyagi Transit Authority Expressway Bus Terminal No. 40 - JR Akita Station)

Car

Take Akita Expressway. It is only 3 minutes to the campus from Akita Chuou IC Exit.

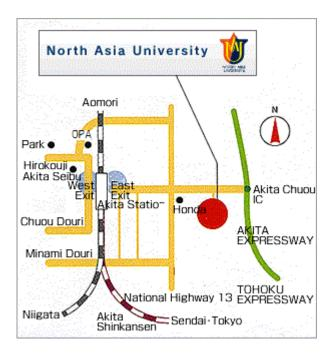
by AIR

Flights are available from Tokyo, Osaka, Nagoya, and Sapporo. It is a 30 minute car ride from Akita Airport to the campus.

by FERRY

Ferry service is available from Tomakomai, Niigata, and Suruga. The campus is only 25 minutes by car from Akita Port.

Access to Campus from JR Akita Station



by BUS

• School Bus: East Exit Bus Depot (10 min. free of charge)

by TAXI

10 min. ride from East Exit.

A school bus is available free of charge between JR Akita Station East Exit and Simokitade Sakura Campus. For the service schedule and other details, please check the site (http://www.northasia.jp/bus/bus.html).